


TAPE 6.0

722374D5

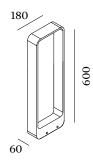
GENERAL
Floor, Standing
Grey Texture
RAL 9007 ^a
IP65
Exterior
Output: 425 lm
CIE flux code: 53 89 99 98 100
LED
3000 K
CRI ≥ 90
L80 / 60000 h
3 SDCM
ELECTRICAL
phase-cut dim
220 - 240 V
Total connected power 7.8 W
Total confidence power 7.0 W
Class 1
Class 1
Class 1
PHYSICAL Length 180 mm
PHYSICAL Length 180 mm Width 60 mm
PHYSICAL Length 180 mm Width 60 mm
PHYSICAL Length 180 mm



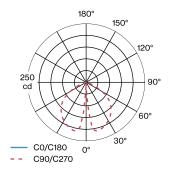




Floor surface mounted luminaire made from die-cast aluminium; surface Grey Texture; powder coated; matt texture; RAL 9007; with COB (Chip on Board) technology for maximum efficiency; phase-cut dim; light colour 3000 K; binning initial MacAdam \leq 3 SDCM; CRI \geq 90; 220 - 240 V; degree of protection IP65; PC1; optional ground spike available; driver included; light source not replaceable; control gear replaceable by end-user;



LIGHT DISTRIBUTION





TAPE

722374D5

Maintenance Factors

Operating	Time [h]	10 000	20 000	30 000	40 000	50 000	
LLMF		0.98	0.98	0.98	0.97	0.97	
LSF		1	1	1	1	11	
MF	LMF × RSMF × l	LLMF×LSF		RSMF ^a	Room Surface M	aintenance Facto	or
MF	Maintenance Fa	ctor		LLMF	Lamp Lumens M	Iaintenance Fact	or
LMF^a	Luminaire Main	tenance Facto	r	LSF	Lamp Survival F	aktor	

 $[^]a According to "CIE 97, Maintenance of indoor electric lighting systems", 2005, ISBN 3-900-734-34-8. The values must be determined by the planner.\\$

MOUNTING

Ground Spike

TYPE	L·W·H (MM)	ORDERCODE
TAPE	62-115-357	90013102

March 28, 2024