


DRO WALL 1.0

3431G0W0

0.6 kg

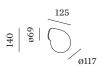
Project
Туре
Notes
Quantity
Date

GENERAL Wall, Surface White Matt + White Opal Glass IP44 Interior Output: 300 lm CIE flux code: 26 51 76 60 100 **LED** Lamp QT14 Socket G9 max. per socket 5.0 W $3000 \, \mathrm{K}$ $\text{CRI} \geq 80$ **ELECTRICAL** 220 - 240 V LED Inset 3.0 W Class 1 **PHYSICAL** Length 125 mm Width 117 mm Height 140 mm

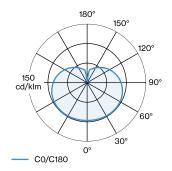


IP44 🖶 👤

Wall surface luminaire; italian hand blown white opal glass; mounting made from aluminium in White Matt; powder coated; matt texture; lamp socket G9; lamp type QT14; max. 5W; 220 - 240 V; degree of protection IP44; PC1; lamp not included;



LIGHT DISTRIBUTION





DRO WALL 1.0

3431G0W0

LAMPS

QT14 LED Lamp

TYPE	Ø·H (MM)	ORDERCODE
2700K G9	Ø15·52	9010G802
3000K G9	ø18·49	9010G804
3000K G9	Ø17·54	9019G703

March 28, 2024