1.2

2561T8B5

GENERAL

| Ceiling, Suspended |
|--------------------------------|
| Black Matt |
| RAL 9005 ^a |
| IP20 |
| Interior |
| Output: 2940 lm |
| CIE flux code: 40 70 89 90 100 |

LED

| 3000 K |
|------------|
| CRI ≥ 90 |
| L70/50000h |
| 3 SDCM |
| |

OPTICAL

Opal

ELECTRICAL

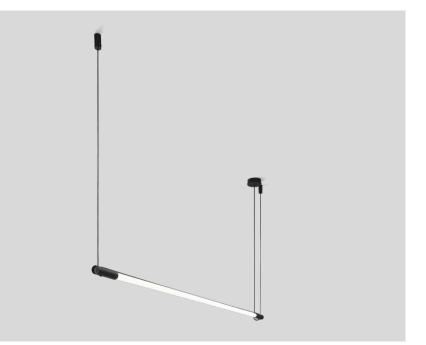
| phase-cut dim |
|------------------------------|
| 220 - 240 V |
| Total connected power 23.0 W |
| Class 2 |

PHYSICAL

| Length 33 mm |
|---------------|
| Width 1626 mm |
| Height 33 mm |
| 0.42 kg |
| |

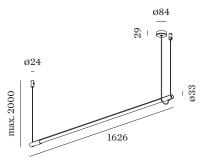
^a Color may deviate slightly due to production conditions.

| Project |
|----------|
| Туре |
| Notes |
| Quantity |
| Date |

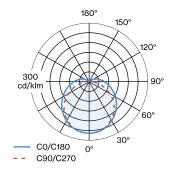




Tubular ceiling suspended luminaire made from die-cast aluminium; surface Black Matt; powder coated; matt texture; RAL 9005; phase-cut dim; light colour 3000 K; CRI \geq 90; 220 - 240 V; degree of protection IP20; PC2; light source replaceable by end-user;



LIGHT DISTRIBUTION



April 2, 2024

1/2

WEVER & DUCRÉ DARF 1.2

2561T8B5